DeltaV[™] Console.CONNECT[™] Solution for Bailey[®] Systems

- Operate your Bailey® system more easily and intuitively with a modern operator console
- Reduce operating risk from console outages and lower your maintenance costs
- Install and commission with no downtime
- Accelerate operator training with side-by-side DeltaV[™] and Bailey consoles
- Easily integrate today's state of the art digital technologies



For improved operator consoles and a platform for today's digital technologies, DeltaV™ consoles easily connect to your Bailey systems.

Introduction

Emerson's DeltaV[™] Console.CONNECT[™] Solution for Bailey[®] Systems ("DeltaV Console.CONNECT for Bailey, DCB") upgrades your INFI 90[®] or NET 90 system user interface while the Bailey controllers and I/O continue running your process. This extends the useful life of the Bailey system and provides the basis for transitioning to a digital plant architecture with the DeltaV system.

Bailey Systems users can take advantage of today's performance enhancing technologies such as digital busses, embedded advanced control, self-diagnosing instrumentation, on-the-fly scalability, wireless communications, electronic marshalling, and plug-and-play business integration, without completely starting from scratch.

Benefits

Operate more easily and intuitively with a modern operator console. DeltaV Console.CONNECT for Bailey provides state- of-the-art DeltaV features such as event reporting, history collection, and enhanced alarming for the Bailey system. DeltaV Console.CONNECT for Bailey seamlessly transfers analog I/O, digital I/O, process control loops, multi-state device control, Bailey node operating status, configuration information, and online tuning to the DeltaV system. Operating (mode, setpoint and output) and tuning changes made from the DeltaV workstations are automatically sent to the Bailey controller. Any operator data changes made from existing Bailey consoles are also automatically updated in the DeltaV system.

Reduce operating risk of console outages and lower your maintenance costs. Older Bailey consoles have components that are difficult and/or expensive to acquire. Losing the primary window to your process is a real risk that needs to be addressed. DeltaV Console.CONNECT for Bailey removes the need to maintain the aging console electronics and increases the availability of your Bailey system user interface.





Install and commission with no downtime. The DeltaV Console.CONNECT for Bailey interface attaches to an available CIU without requiring Bailey system configuration changes. An existing Bailey console can be removed and DeltaV Console. CONNECT for Bailey can use its CIU connection to immediately begin reading Bailey data, recording alarms, history and updating new DeltaV displays. An alternative to removing a console is to connect DeltaV Console.CONNECT for Bailey to any available CIU on the network or to the CIU for the Bailey engineering workstation. The engineering workstation connects through the DeltaV Console.CONNECT for Bailey workstation, so the two applications share a CIU.

Accelerate operator training with side-by-side DeltaV and Bailey consoles. Setting up the DeltaV Console.CONNECT for Bailey interface beside a Bailey console can be highly effective for operator training. This affords operators a gradual transition to the DeltaV user interface, increasing their confidence day by day.

Easily integrate today's state-of-the-art digital technologies. With the DeltaV Console.CONNECT for Bailey interface, you have all the tools needed for expanding the DeltaV system to include DeltaV hardware controllers and I/O. These can be added at any time. You can easily share data from the DeltaV Console.CONNECT for Bailey interface and from new DeltaV I/O and controllers on the DeltaV Live displays.

Adding DeltaV controllers allows you to take advantage of technologies such as predictive field device intelligence, wireless I/O, electronic marshalling, and integrated asset management. FOUNDATION Fieldbus, HART, Profibus DP, DeviceNet, Modbus TCP and Ethernet/IP protocols by using modern connection options such as Modbus-TCP, OPC UA, Ethernet-TCP, etc. can be easily integrated on the DeltaV system along with your Bailey system.

All configuration work can be done prior to the actual installation of the hardware, including DeltaV Live displays. Once the DeltaV controllers are installed, the cutover from the Bailey system to the DeltaV system can be done at your pace—from one loop at a time to as much I/O as you need.

Modern, built-for-purpose DeltaV Live Operator Interface.

Operators can monitor and control both Bailey and DeltaV System data from the DeltaV Live Operator Interface. DeltaV Live provides a complete set of high-performance tools: operator graphics, sophisticated alarm management and presentation, embedded historical trending and systemwide security. DeltaV Live supports industry standards like ISA 101.01 and industrial best practices like those defined by the Center for Operator Performance (COP). Predefined faceplates

are designed to ease the transition for operators.

Bailey consoles can be replaced or used in conjunction with DeltaV Operator Stations with DeltaV Live.

Product Description

The DeltaV Console.CONNECT for Bailey interface allows complete access to all Bailey control and system information within the DeltaV system.

DeltaV Console.CONNECT for Bailey uses special-purpose, standard DeltaV control modules, called connect blocks, running in a PC-based software controller. In the interface, these modules mirror the equivalent blocks running in the Bailey controller.

The connect blocks make the data reported to the workstations look as if it is coming from a standard DeltaV controller.

This allows the interface to use all the DeltaV standard controller features such as event reporting, history collection, and enhanced alarming.

Compatible Bailey Systems/Consoles

DeltaV Console.CONNECT for Bailey interfaces the following Bailey systems to the DeltaV system:

- Command Series
- NET 90 / INFI 90
- Symphony Harmony INFI 90
- Symphony Plus S+

It replaces the following consoles:

- Operator Interface Unit (OIU)
- Management Command System (MCS)
- Operator Interface Station (OIS)
- Process Control View (PCView)
- Conductor VMS, Conductor NT
- Process Portal B
- Symphony Plus S+ Operations

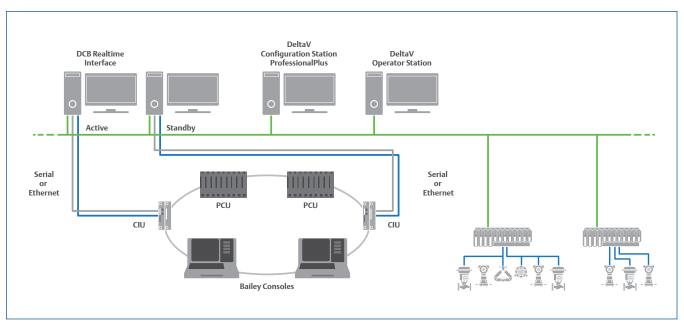


Figure 1. Bailey controller information is available in DeltaV workstations for operator interface, events, and history collection, in either simplex or redundant configuration of the DeltaV Console.CONNECT for Bailey interface.

Architecture

The Computer Interface Unit (CIU) maintains the connection between the Bailey controllers and the DeltaV system. A Professional PLUS Station provides both engineering and operator interface functions. Operator workstations can be added, giving additional operators access to the system.

Connection to the CIU can be serial or via ethernet. A single serial connection to the CIU provides data throughput speeds to match the original

Bailey consoles. For older compatible type of CIUs, connecting the second serial channel from the CIU to the Application Station provides significant throughput improvement. If connecting to the newer type of CIU (IET800) via serial, connecting the second serial port improves startup time but does not noticeably affect speed. The second connection also provides a redundant communication path to the Application Station. The IET800 also supports ethernet connection directly to the Application Station. See Table 1 for exception report performance on the setup options mentioned above.

The Bailey CIU provides serial RS232 or Ethernet access to the Bailey system. A full list of supported CIU models appears at the end of this data sheet in Table 5.

While you will need to keep an engineering workstation for the Bailey control configuration functions, it does not require a dedicated CIU. The Bailey interface can share a CIU with an engineering workstation by applying a special block called the MUXCIU. This enables you to apply all available CIUs to the real-time interface, while maintaining your Bailey engineering functions for control and I/O.

Connections	Exception reports/sec
Single channel CIU connection	280-320
Dual channel CIU connection	360-420
IET800 CIU	800+

Table 1. Typical exception report performances per CIU Connection options.

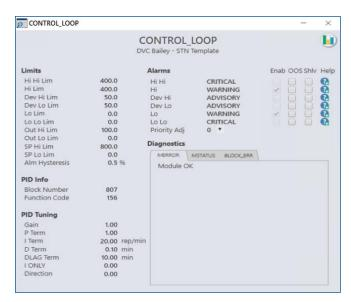


Figure 2: Station (STN) block detail display gives access to PID tuning parameters, while maintaining a seamless appearance with other DeltaV standard faceplate and graphics.

Configuration

The DeltaV Console.CONNECT for Bailey is maintained, configured, and can be operated from the DeltaV ProfessionalPLUS Station. The DeltaV engineering environment provides a standard set of Bailey block module templates for easy drag-and-drop configuration. Simply drag the module template corresponding to the Bailey block to a control strategy area in the DeltaV Explorer, enter the module's address in the Bailey controller and the configuration is complete as shown below in Figure 3.

The predefined modules contain all of the parameters necessary to interface with the Bailey controller blocks, including preconfigured alarms and conditions as well as being preconfigured to call up the correct faceplate and detailed display within DeltaV Live. See Table 4 for a complete list of supported function blocks that integrate with the Bailey system.

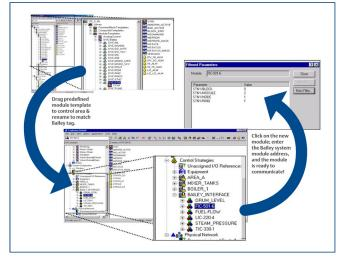


Figure 3. DeltaV Console.CONNECT for Bailey configuration includes easy configuration with predefined templates available.

Predefined Operator Faceplates and Detail Displays

The operator interface is highly integrated with the DeltaV system. Prebuilt faceplates, with all DeltaV standard features, provide access to the Bailey controller operating and tuning parameters. Engineers use the same graphic and data entry tools as our standard DeltaV display development. No new display configuration methods are required to support this interface.

Predefined faceplates for analog values, digital values, device drivers, multi-state device drivers, remote control memory, remote manual set constant, station (PID control loop), and communication status are built to have a similar appearance to DeltaV Standard faceplates and detail displays to provide a seamless offering across the entire DeltaV System. Refer to Table 2 for a complete list of Bailey blocks supported.

DeltaV Console.CONNECT for Bailey Block	Bailey Block or DeltaV Console.CONNECT for Bailey Block Functionality
AIL	Analog Output / Loop: AOL (FC 30, 70, 158, 177)
AOL	Analog Input / Loop: AIL (FC 26, 121)
BLK*	Any block specification reading and tuning
BLKVAL*	Works with BLK function to display and tune block attributes
DADIG	Data Acquisition Digital: DADIG (FC 211)
DANG	Data Acquisition Analog: DANG (FC 177)
DD	Device Driver: DD (FC 123)
DIL	Digital Output / Loop: DOL (FC 45)
DOL	Digital Input / Loop: DIL (FC 42, 122)
HAI	Harmony Analog Input (FC 222)
HAO*	Harmony Analog Output (FC 223)
HDI*	Harmony Digital Input (FC 224)
HDO	Harmony Digital Output (FC 225)
MSDD	Three state device control: MSDD (FC 129)
MUXCIU	Allows Bailey engineering workstation to safely share a CIU with the real-time interface
POUT*	Poll output of any Bailey function block output
RCM	Remote Control Memory: RCM (FC 62)
RMC	Remote Motor Control: RMC (FC 136)
RMSC	Remote Manual Set Constant: RMSC (FC 68)
STAT	Status reports status of any Bailey system module (node) on the ring
STN	Station exchanges data with Bailey Station used for PID control (FC 18,19, 21, 22, 23, 80, 156)
TEXTSTR	Text String: block is used to retrieve exception reported output from Bailey Text String blocks (FC 194)
TXT	TEXT reads message number, color and blink indicators from Bailey Text (FC 151)

Table 2. DeltaV Console.CONNECT for Bailey Function Blocks.

^{*}Note: Most DeltaV Console.CONNECT for Bailey block names correspond directly to Bailey exception report block names. The other DeltaV Console.CONNECT for Bailey blocks with an asterisk (*), provide capabilities such as Bailey loop tuning and Bailey node status display from the DeltaV system.




Figure 4. DeltaV Live Standard Faceplates are provided to provide seamless integration with other DeltaV Live Libraries.

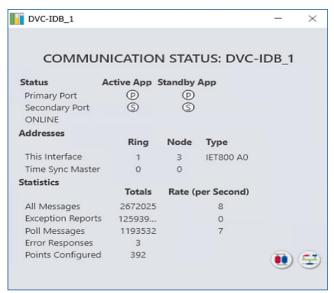


Figure 5. Called from a toolbar button, the communications status faceplate provides detailed information about the health and performance of the interface.

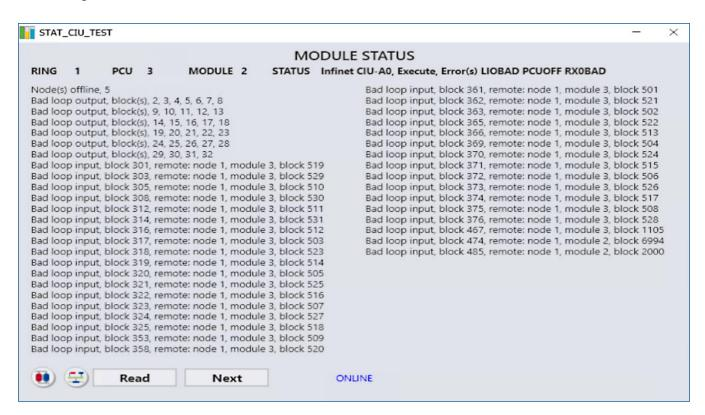


Figure 6. Called from a toolbar button, the module status faceplate provides information about the individual blocks inside the Bailey controllers for easy internal block troubleshooting.

Engineering Unit Mapper

DeltaV Console.CONNECT for Bailey can be configured to automatically translate Bailey Engineering Unit (EU) codes to corresponding DeltaV engineering descriptors. The Bailey EU codes are received as part of the exception reporting mechanisms for Bailey blocks that communicate analog values. The Bailey interface can automatically translate these codes to the appropriate DeltaV engineering descriptors associated with the OUT_SCALE attribute in the DeltaV module.

The Bailey to DeltaV Engineering Unit Mapper, EUMAP program allows the user to map Bailey EU codes to the equivalent DeltaV EU descriptors. The EUMAP program displays the following configuration screen:

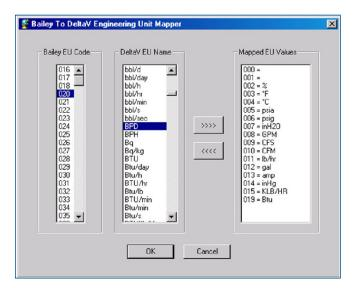


Figure 7. Bailey to DeltaV Engineering Unit Mapper Application.

Bailey systems have predefined definitions for the first 16 EU codes (0-15). The EU map for those codes has been pre-configured and loaded in the ProfessionalPLUS database library. Codes 16 and up can be configured to match the specific user configuration as necessary. The first list box, Bailey EU Code, contains those codes that have not been mapped. The middle list box, DeltaV EU Name, is automatically filled with the available DeltaV engineering unit names that the user can map to the Bailey EU codes.

The third list box shows Mapped EU values with each mapped Bailey code number and its corresponding DeltaV engineering units.

System Compatibility

DeltaV Console.CONNECT for Bailey is compatible with the DeltaV versions as shown in Table 3.

DeltaV ConnectDeltaV Console.CONNECT for Bailey and DeltaV Version Compatibility	DeltaV v13.3.1	DeltaV v14.LTS	DeltaV v14.FPx³
DeltaV ConnectDeltaV Console.CONNECT for Bailey Systems v1.5*1	Yes	No	No
DeltaV Console.CONNECT for Bailey Systems v2.0 ²	Yes	Yes	Yes

Table 3. DeltaV Console.CONNECT for Bailey version compatibility.

The DeltaV system hardware and software requirements depend on the implementation of the DeltaV Console.CONNECT for Bailey as simplex, redundant or single workstation (see Table 4).

DeltaV ConnectDeltaV Console.CONNECT for Bailey Interface Requirements	Simplex Interface ^{1, 3}	Redundant Interface ^{2,3}	Single Station Interface ⁴
DeltaV ProfessionalPLUS software suite license	One	One	One
DeltaV ProfessionalPLUS PC hardware	One	One	One
DeltaV Application Station software suite license	One	One	N/A
DeltaV Application Station PC hardware	One	Two	N/A
DeltaV ConnectDeltaV Console.CONNECT for Bailey function block license	One	One	One
DeltaV ConnectDeltaV Console.CONNECT for Bailey redundancy license	N/A	One	N/A

Table 4. DeltaV items required for a DeltaV Console.CONNECT for Bailey Interface.

¹ v1.5 supports RS232C and the IET800 (Serially) Interfaces. SCSI is no longer supported due to end of life of Win 7 / Server 2008.

² v2.0 only support DeltaV 13.3.1 on Win10/Server2016 machines.

³ FP or feature packs that are installed on top of the DeltaV v14.LTS, including FP1, FP2, and FP3.

¹ Each simplex DeltaV Console. CONNECT for Bailey interface requires one ProfessionalPlus PC, one ProfessionalPlus software suite license (25 DST), one Application Station PC, one Application Station software suite license (250 data values), and one DeltaV Console. CONNECT for Bailey function block license.

² Each redundant DeltaV Console. CONNECT for Bailey interface requires one ProfessionalPlus PC, one ProfessionalPlus software suite license (25 DST), two Application Station PCs, one Application Station software suite license, one DeltaV Console. CONNECT for Bailey function block license, and one DeltaV Console. CONNECT for Bailey redundancy license.

³ To add DeltaV Operator Stations to a simplex or redundant DeltaV Console.CONNECT for Bailey solution, add one PC and one DeltaV Operate software suite license for each Operator Station

⁴ The preferred architecture is to run the DeltaV Console.CONNECT for Bailey interface on a DeltaV Application Station, but the DeltaV Console.CONNECT for Bailey interface may be implemented on a ProfessionalPlus as a single workstation solution, as required. Each single workstation DeltaV Console.CONNECT for Bailey interface requires one ProfessionalPlus PC, one ProfessionalPlus software suite license (25 DST), and one DeltaV Console.CONNECT for Bailey function block license.

DeltaV Console.CONNECT for Bailey includes the licenses for the Bailey interface engineering and real-time software applications. For this interface to be operational, other DeltaV and ABB Bailey items are required. Please contact your local Emerson sales office for details.

Bailey Device	Points	Exception Reports	Control
NSPM01	500	No	No
IMSPM01	500	No	No
IMCPM02	500	No	No
IMCPM03	500	Yes	Yes
NCIC01	500	Yes	Yes
NCIU01	500	Yes	Yes
NCIU02	2,500	Yes	Yes
NCIU03	10,000	Yes	Yes
NCIU04	10,000	Yes	Yes
INPCI01	500	Yes	Yes
INPCI02	5,000	Yes	Yes
INICI01	10,000	Yes	Yes
INICI12 ^{1,2}	10,000	Yes	Yes
INICI03 ^{1,2,3}	10,000	Yes	Yes
INICI13 ^{1,2,3}	10,000	Yes	Yes
(IN)IET800 ⁴	10,000	Yes	Yes
OIU, MCS or OIS	The DCB interface can reuse the Bailey 5000-tag OIU, MCS, or OIS embedded CIU for further cost savings.		

Table 5. DeltaV Connect for Bailey supported communication devices.

NOTE: The use of the DeltaV Console.CONNECT for Bailey function blocks does not increase the DeltaV Device Signal Tag (DST) quantity of the DeltaV system.

NOTE: SCSI is not supported in Win10 / Server 2016, and is no longer supported as an interface due to end of life of Win 7 / Server 2008.

NOTE: DeltaV Console.CONNECT for Bailey does not provide the ability to operate DeltaV controllers from a Bailey console.

¹ DCB does not require the ABB Bailey semAPI software environment.

 $^{{\}it 2\,These\,devices\,support\,one\,serial\,port.}$

³ The DCB interface supports only serial port connection of this device.

⁴The IET800 Gen 2 only works with Ethernet from the Ch0 port on the front of the module.

Services

For help in planning, justifying or implementing your Bailey system migration, contact your local Emerson representative. Expert consultants are willing and able to advise you on a variety of concerns, including safety system design, implementation and standards compliance: digital buses, wireless applications, control performance and process optimization.

Inquiries and Ordering Information

For inquiries and new DeltaV Console.CONNECT Solution for Bailey Systems sales, please contact your local Emerson sales office.

To scale up the function block license capacity on existing DeltaV Console.CONNECT Solution for Bailey systems, see below.

Description	Model Number
DeltaV ConnectDeltaV Console.CONNECT Solution for Bailey Systems, 500 Block Scaleup	VE2260S0500

Prerequisites

- DeltaV v13.3.1 for v1.5 and DeltaV v14.LTS or v14.FPx.
 See Table 3 for DeltaV system version compatibility.
- DeltaV ProfessionalPLUS PC and DeltaV ProfessionalPlus software suite. See Table 4 for DeltaV workstation requirements.
- One or more DeltaV Application Station PC(s) and DeltaV Application Station software suite licenses, as required.
 See Table 4 for DeltaV workstation requirements.
- One or more DeltaV Operator Station PC(s) and DeltaV Operator Station software suite licenses, as required.
 See Table 4 for DeltaV workstation requirements.

©2022, Emerson. All rights reserved.

The Emerson logo is a trademark and service mark of Emerson Electric Co. The DeltaV logo is a mark of one of the Emerson family of companies. All other marks are the property of their respective owners.

The contents of this publication are presented for informational purposes only, and while diligent efforts were made to ensure their accuracy, they are not to be construed as warranties or guarantees, express or implied, regarding the products or services described herein or their use or applicability. All sales are governed by our terms and conditions, which are available on request. We reserve the right to modify or improve the designs or specifications of our products at any time without notice.

Contact Us

www.emerson.com/contactus



